



**Aquarena Master Plan Implementation** 

# 2015/2016 Capital Works Program Status Report - End of December

## Capital Works Program 2015/2016 - Status Report Reporting Period - End of December

This Status report covers the period ending 31 December 2015. Variances are reported against the Adopted Budget and YTD Forecast Outcome. The value of works completed at end of December is **\$13.725 million**.

- × YTD Completed Works \$1.83 million unfavourable to the YTD Adopted Budget 1
- × YTD Completed Works \$0.05 million unfavourable to the YTD Forecast <sup>1</sup>

Legend ✓ - Favourable against YTD Target, × - Unfavourable against YTD Target

<sup>1</sup> This represents the financial outcome after accruing for works completed.

#### **Financial Performance**

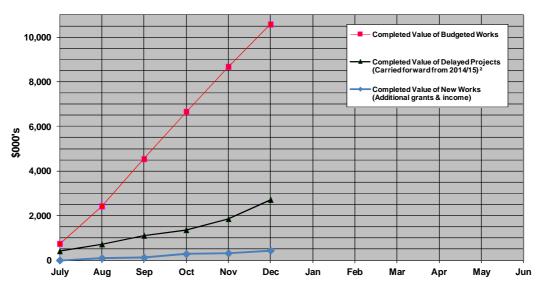
**Attachment A and B** to this summary report provides a chart of financial performance for both Capital Works Expenditure and Income to end of December. The following table provides a snapshot of the performance in regard to the implementation of the Capital Works Program.

			End of Y	ear Foreca	st Budget	(YTD)		
	Adopted Budget	EoY Forecast	YTD Budget	YTD Forecast	YTD Actual	YTD Variance	YTD Variance	Fav / Unfav
	\$'000	\$'000	\$'000	\$'000	\$'000	\$'000	%	
A. Compared to Adopted Budget								
Budget YTD Outcome	37,616	39,225	11,893		13,725	(1,832)	-15.4%	U
B. Compared to Forecast outcome								
Budgeted works:	33,572	33,572	9,125	10,483	10,573	(90)		
Budgeted carry forwards	4,044	4,044	2,406	2,406	1,957	449		
Additional carry forwards from 2014/15		937	712	712	758	(46)		
New Works:								
Grants & Income received in advanced (Refer Table B)		171	-	95	91	4		
Additional grants and income (Refer Table C)		2,661	-	328	346	(18)		
Other Adjustments:								
Grants & Income removed from the budget (Refer Table D)		(1,210)	-	-	-	-		
Proposed carry forwards to 2015/16 (Table E)		(950)	(350)	(350)	-	(350)		
Forecast YTD Outcome	37,616	39,225	11,893	13,674	13,725	(51)	-0.4%	U
C. Income (Table A)								
Budget including plant sales	5,085	5,085	2,408	2,324	2,351	57		
Grants & Income received in advanced (Refer Table B)		171	-	171	171	(171)		
Additional grants and income (Refer Table C)		2,661	-	831	837	(837)		
Grants & Income removed from the budget (Refer Table D)		(1,210)	(600)	(600)	(600)	-		
Forecast YTD Outcome	5,085	6,707	1,808	2,726	2,759	(951)	-52.6%	F
Legend: F - Favourable U - Unfavourable								

At the end of December, **36.5%** of the total adopted budget allocation has been delivered (on ground value). Compared to the EoY forecast, **35.0%** of the total program allocation has been completed.

Of the \$13.725 million of works completed at the end of December, the value of budgeted works completed, excluding the carry forward projects and new post budget adoption projects is \$10.573 million. The completed value of the carry forward projects that were delayed from 2014/15, including those in the 2015/16 adopted budget, is \$2.715 million. The value of new post budget adoption projects is \$0.437 million.

The following provides a chart of the completed value of budgeted, delayed and new projects, at end of December.



#### Completed Value of Budgeted, Delayed and New Capital Works

<sup>2</sup> The value of completed carry forward projects that were delayed forms part of a combined carry forward amount of \$4.981 million. Of this combined amount, \$0.200 million will be carried forward to 2016/17 as a result of project planning and approval delays on a couple of projects, which are beyond Council's control.

### Program Status and YTD Profile

A year end expenditure of \$39.225 million is currently forecast against the adopted budget total of \$37.616 million. The net difference being an increase in grants and income of \$1.622 million, plus additional carry forwards/adjustments of \$0.937 million that was not part of the 2015/16 Adopted Budget, less proposed carry forwards of \$950 million to the 2016/17 financial year.

The value of works completed at end of December is \$13.725 million, which is \$1.832 million (15.4%) above the YTD Budget of \$11.893 million and \$0.051 million (0.4%) above the YTD Forecast amount of \$13.674 million.

The variance of \$1.832 million against the YTD budget can be attributed to a number of ongoing projects that were incomplete as at 30 June 2015 and carried forward to the 2015/16 financial year, or further advanced than originally planned. These projects are currently committed under a formal procurement arrangement and some of the more significant projects include; Aquarena Master Plan Implementation, New Footpath Construction (Bowmore Ave and Springvale Road), Road Management Strategy Traffic and Road Use (Heads Road), Drainage Strategy (Delatite Court), and Asset Management Strategy (Road Resurfacing).

#### Trends

The value of completed works takes into account YTD cash payments and accruals to reflect the level of works in progress and is an informed estimate of actual on ground effort. The completed works exceeds the YTD budget and YTD forecast for the current program and can be largely attributed to a number of projects that were carried forward from 2014/15.

Whilst the value of completed works is shown as an unfavourable variance from a financial reporting perspective, the delivery of the Program shows a higher level of works being achieved from a project expenditure prospective when compared to the adopted budget.

Total expenditure plus commitments at end of December is \$18.0 million indicating that program planning is well advanced and a number of projects are currently operating at a high rate of construction/implementation.

Capital Income received is ahead of YTD budget income at end of December with a variance of 52.6%. This variance can be attributed to a number of grants and income being received in advance plus additional unbudgeted grants and income that was not identified as a part of the 2015/16 budget, for works to be undertaken this financial year.

It can be concluded that satisfactory progress has been made in regard to the implementation of the Capital Works Program in terms of overall performance.

#### **Milestone Performance**

The 'traffic light' program of performance against key milestones is included as **Attachment C.** To end of December, the majority of projects are progressing satisfactorily and are meeting the specified timelines. Some minor delays have been experienced on a few projects, but none of these are considered beyond reasonable control. The Leeds Street Indented Parking Bays and Sheahans Reserve Upgrade projects have been deferred to 2016/17, and the unspent funds have been transferred to the Aquarena Master Plan project to meet contractual requirements to enable continued progress and effective utilisation of funds is made under the current program (Refer Table F).

The Civic Offices Draught Proofing project has been deferred and the Drainage Strategy Implementation (Bolin Bolin Wetlands), Colman Park Pavilion Upgrade, Sheahans Road Highball Facility, Park Avenue Reserve Synthetic Soccer Pitch, AMS Buildings (Swanston Street Gym), and Project and Energy Efficiencies Project and Contract Management System projects will not be sufficiently advanced due to project planning, consultation and approval delays. As a result, it is proposed that the unspent funds be either transferred to other projects, to enable continued progress and effective utilisation of funds is made under the current program, or carried forward to be completed in 2016/17 (Refer Tables G and H).

It is proposed, that rather than carry forward all of the unspent funds, that the carry forward amount from Colman Park Pavilion, Swanston Street Gym and Park Avenue Reserve Soccer Pitch projects be transferred to the Mullum Mullum Highball Facility in order to advance the project this financial year and meet contractual requirements, and that the transferred amount be restored to these projects in 2016/17 (Refer Table G).

The total value of the proposed carry forward amount is \$0.950 million. A number of other part funding transfers are also proposed on several other projects, and these will not impact on the overall delivery of the programmed works, but will enable these projects to be delivered more effectively to address contractual requirements and/or to meet asset and service needs.

On the whole, progress against milestones is considered reasonable.

#### **Performance Indicators - Major Capital Projects**

Key Performance Indicators have been prepared to assist in measuring the scope and progress of major capital projects against cost/time variations. (Note: Key Projects are defined as those which are one off large strategic projects that have significant, local and possible regional impact).

The following is the list of major projects currently identified on the Capital Works Program:

Line No.	Project Description	Total 10 Yr Project Allocation \$000's	Total 10 Years Grants / Income \$000's	Adopted Annual Budget / Carry Forwards \$000's	EOY Current Forecast \$000's	YTD Forecast Including variations \$000's	YTD Actual \$000's	YTD Var \$000's	YTD Var %
5	New Footpath Construction (PPN)	14,550	0	1,101	1,157	609			8%
6	Stintons Reserve Former Landfill Site (Leachate Management and Rehabilitation)	200	0	102	390	250	305	-55	-22%
12	Jumping Creek Road (Strategy Review Year 1)	17,925	0	20	20	20	10	10	50%
15	Road Management Strategy Upgrades Link Roads - Construction of Tindals Road Stage 1 (Mullum Mullum Creek to Stintons), Tindals Road Stage 2 (Stintons to Reynolds, Park Road (McIntyres to Heads - Street Lighting and Landscaping), and Stintons/Tindals Roundabout	40,317	5,669	2,602	2,338	1,111	1,050	61	5%
27	Drainage Strategy Implementation	31,902	400	3,183	2,679	210	188	22	10%
33	Neighbourhood Activity Centres (Jackson Court Stage 3)	8,109	15	670	784	270	250	20	7%
35	Mullum Mullum Creek Linear Park Stage 3 (Section 7 - Heads to Eastlink) and (Section 6 - Park Road to Heads)	2,055	650	1,391	1,391	163	150	13	8%
41	Aquarena - Master Plan Implementation Stages 4-6 (Therapy pool, increased dry fitness/exercise space, entry foyer and circulation area, cafe area, water play feature, increased disabled parking at the front, high level walkway access off the lower tier car park, and civil works).	6,733	573	5,163	6,733	4,928	4,950	-22	0%
48	Colman Park Pavilion Upgrade (Council option)	425		425	80	25	27	-2	-8%
56	Mullum Mullum Highball Facility	16,238	650	890	2,081	248	230	18	7%
57	Park Avenue Reserve Synthetic Soccer Pitch	954	200	954	90	10	10	0	0%
59	Sheahans Road Highball Facilities	1,400	1,100	1,400	100	25	27	-2	-8%
61	Sportsground Refurbishment Program (Stintons Reserve and Wonga Park Reserve)	1,440	127	383	438	333	340	-7	-2%
	Total			18,284	18,281	8,202	8,099	103	1.3%

Of the 13 key projects listed on the Capital Works Program, the majority are currently meeting the specified timelines and 2 projects are showing a variance in excess of 10% against the YTD forecast. Some minor delays have been experienced on a few projects, but are not considered beyond reasonable control. Overall, a variance of 1.3% for all key projects is stated against the YTD Actual and forecast amount.

Four projects will not be sufficiently advanced due to project planning, consultation and approval delays, and will not be completed. These include; Drainage Strategy Implementation (Bolin Bolin Wetlands), Colman Park Pavilion Upgrade, Sheahans Road Highball Facility, and Park Avenue Reserve Synthetic Soccer Pitch.

Delays have been encountered in seeking resolution from the external funding partners regarding the current funding shortfall and negotiation of ongoing operational costs for the Bolin Bolin Wetlands project. As a result, the project will not be sufficiently advanced to enable the current allocation of funds to be spent this financial year.

Given the current funding shortfall and ongoing delays in reaching agreement with the club on the build option for the Colman Park Pavilion upgrade, the project will not be completed this financial year resulting in the need to carry forward unspent funds. Discussions are ongoing with the sports clubs to reach agreement on the build option and the outcomes, including details of the funding shortfall, will need to be considered as a part of the 2016/17 Capital Works Program.

The successful delivery of the Sheahans Road Highball project is dependent on a contribution of \$600K from the Bulleen Templestowe Basketball club, which is required prior to the signing of the contract to commence works. The clubs contribution is currently under review causing delays in finalising the contract. As a result, the project will not be sufficiently advanced resulting in the need to carry forward unspent funds.

Project planning and consultation delays have been encountered with the club in finalising the scope of works for the Park Avenue Reserve Soccer Pitch, which will also need to be undertaken during the non sporting season (late autumn and winter) when disruption to the club and sports ground users will be minimised. As a result, the project will not be sufficiently advanced resulting in the need to carry forward the majority of funds to complete the project in 2016/17. A funding shortfall has also been identified to successfully deliver the project, and this will need to be considered as a part of the 2016/17 Capital Works Program.

Further details regarding milestone performance of major capital projects can be obtained from the 'traffic light' program, included as **Attachment C.** 

#### Income

At end of December Capital income is ahead of YTD budget income. The following table provides a summary of income to be received in 2015/16, towards the implementation of the projects listed:

Table A - Capital Works Income										
	Adopted Annual	Asset Sales	Income Received in	Income Adjustments	YTD MYR Budget	YTD Actual	YTD Var	YTD Var	Income yet to be	Comments
	Budget \$'000	\$'000	Advance \$'000	\$'000	\$'000	\$'000	\$'000	%	received \$'000	
Plant Replacement Program		950			418	361	-57	-14%	589	Plant Sales (Trade-ins). Dictated by Market Rates.
Road Safety Improvements Council Link & Collector Roads -	89		50		70	70	0	0%	19	Grants Commission. To be received in four Installments. \$50K received in advance.
Manningham Disc - Entrance to Car Park (Springvale Road)						-				Instaiments, \$50K received in advance.
Blackburn Road - Pines Shopping Centre										
Road Management Strategy Upgrades Council Link Roads -	843		80	689	76	76	0	0%	1456	Budgeted Roads to Recovery income of \$742K. A further \$372K to be claimed in 2015/16 from 2014/15. Additional \$318K to be received in 2015/16 - reintroduction of fuel excise. Grants Commission \$101K. To be received in four Installments. \$50K received in advance.
Tindals / Stintons Roundabout										
King Street Service Alterations										
<ul> <li>Heads Rd / Whitefriars Way - Roundabout</li> </ul>										
Heads Rd Wattamolla - Intersection Treatment										
Tindals Road - Stage 2 (including street lighting)										
Bicycle Strategy Implementation -	308		126		232	232	0	0%	76	Grants Commission. To be received in four Installments. \$156K received in advance.
Park Road Shared Path (Paddys Lane to Creek)										
Serpells Rd / Tuckers Rd										
Ruffey Lake Park - Asphalt Works										
Blackburn Road - (Anderson Creek Road and Zerbes Reserve)										
Church Road Between Doncaster Road and Ibis Street										
George Street - Windamere to Blackburn Road.										
Denhert Street Shared Path										
Traffic Control Devices Link Roads -	59		28		44	42	-2	-5%	17	Grants Commission. To be received in four Installments. \$28K received in advance.
Lawford Rd - Turning Area										instaiments. \$25K received in advance.
Traffic Control Devices Local Roads -	35		16		26	26	0	0%	g	Grants Commission. To be received in four Installments. \$16K received in advance.
Blackburn Road & May Street						-				instaiments. \$16K received in advance.
Richard Street and Hillveiw Parade										
Traffic Management LTM Implementation -	117		56		86	86	0	0%	31	Grants Commission. To be received in four Installments. \$56K received in advance.
Beverley Street / Kara Street - Roundabout										instaillients. \$30K received in advance.
Beveley Street / Milan Street - Roundabout										
Bus Bay Construction	47		22		34	36	2	6%	11	Grants Commission. To be received in four Installments. \$22K received in advance.
Homestead Road - South of Jumping Creek Road							_			Installments. \$22K received in advance.
										Melbourne water Income. \$318K received in advance
<ul><li> Bolin Bolin Wetlands</li></ul>	400		318		318	318	0	100%	82	advance
Neighbourhood Activity Centres (Jackson Court Stages 3 & 4 and Tunstall Square Stages 1 & 2)	0		15	40	15	15	0	100%	25	\$15K Dep't of Justice grant received in advance. \$25K State Government Graffiti Prevention grant
Mullum Mullum Creek Linear Park Stage 3	585				0	0	0	0%	585	SRV grant
Sportsground Refurbishment Program (Wonga Park Reserve)	0			55	55	61	6	0%	-6	Club Contribution
Aquarena Master Plan Implementation Stages 4-6 (Therapy pool, increased dry fitness/exercise space, entry foyer and circulation area, cafe area, water play feature, increased disabled parking at the front, high level walkway access off the lower tier car park, and civil works).	0			573	0	0	0	0%	573	Total SRV income is \$2.5M. Council received \$1M of the grant in 2009/10, \$337K in 2011/12, \$290K in 2012/13 and a further \$373K in 2013/14. Remaining \$500K of SRV grant to be received in 2014/15. Remaining \$73K of Taxi Grant also to be claimed in 2015/16.
Sheahans Road Highball Facility	1,100			-1,100	0	0	0	0%	C	\$500 SRV grant to be claimed in 2016/17 and \$600 Club Contribution will not be received this financial year.
					50	54	4	0%		SRV grant

Table A - Capital Works Income (continued)										
	Adopted Annual Budget	Asset Sales	Income Received in Advance	Income Adjustments	YTD Budget	YTD Actual	YTD Var	YTD Var	Income yet to be received	
	\$'000	\$'000	\$'000	\$'000	\$'000	\$'000	\$'000	%	\$'000	
Tennis Court Strategy Implementation (Upgrade and Refurbishment of Tennis Court Surfaces)	59				0	0	0	0%	59	Tennis Club contributions.
ADS Equipment	0		52	52	0	52	52	100%	0	Dep't of Human Services. \$52K recieved in advance
Koonung Park Upgrade of Floodlights	127				34	68	34	0%	59	\$75K SRV grant, \$18K AFL Contribution and \$34K Club Contribution
Cleaner Yarra Litter Hotspots Program	66		16	16	0	72	72	100%	10	Melbourne water Income. \$16K recieved in advance
Street Furniture Throughout City	36		10	4	10	12	2	20%	28	Sustainability Victoria grant. \$10K received in advance
Park Avenue Reserve Synthetic Soccer Pitch	200			-110	0	90	90	0%	(	\$90 SRV grant received in 2015/16. \$10K balance of SRV grant to be claimed in 2016/17. \$100K Club Contribution to be received in 2016/17.
Civic Precinct Identification Signage	4				0	0	0	0%	4	Community Group contribution
Mullum Mullum Highball Facility	0		38	91	0	91	91	100%	(	\$38K SRV grant recieved in advance. Additional \$53K Melbourne Water grant.
Melbourne Water Corridors of Green	0		28	28	0	28	28	100%		Melbourne Water grant recived in advance
Zerbes Reserve Floodlighting	0			40	0	0	0	0%	40	Club Contribution
Wonga Park Tennis Club Pavilion	0			95	0	95	95	100%	(	Club Contribution
Highball Facilities (Leeds St, Doncaster Badminton, DISC, Park Orchards Community Centre, Templestowe Heights and Domeney Centre)	0			887	0	663	663	100%	224	Accumulated funding received for the refurbishment of indoor stadiums previously managed by the MRA.
Doncaster Baseball Club upgrade of floodlights	0		22	33	0	22	22	100%		\$22K SRV grant received in advance. \$11K club contribution
Montessori Early Education Centre Upgrade	0			88	0	88	88	0%	(	Pre School contribution
Manningham Community Health - Stride	0			83	0	83	83	0%	(	Manningham Community health contribution
Yarra St - Pride of Place (Toilet block)	0			40	0	0	0	0%	40	Warrandyte Bakery contribution
AMS Passive & Open Space (sporting Reserves - East Doncaster and Manningham Cricket Club Contributions)	0			18	0	18	18	100%	(	Sporting club Contributions
Total	4,135	950	877	1,622	1,808	2,759	-951	-52.6%	3,937	,

## Land Purchases & Sales

A budget of \$300,000 has been provided for the development, upgrade and acquisition of public open space. The following is a summary of current Land Purchases:

Land Purchases	Adopted Budget \$'000	YTD Budget \$'000	YTD Actual \$'000	YTD Var \$'000	YTD Var %	Comments
Open Space						
<ul> <li>Warrandyte Bakery (193 Yarra Street)</li> <li>Whitefiars College (Mullum Mullum Linear Trail)</li> </ul>	300	0	0	0	0%	Accommodated within budget.
Doncaster Hill Strategy						
Nil	0	0	0	0		
Forecast YTD Outcome	300	0	0	0	0%	

## Year End Position 2015/16

It can be noted that an EoY forecast total of **\$39.225 million** is currently stated with the following variances and adjustments:

Summary of Variances	\$'000
Grants and Income Received in Advance (Table B)	171
Additional Grants and Income (Table C)	2,661
Grants and income removed from the budget (Table D)	(1,210)
Carry Forwards/Budget Adjustments from 2014/15 (Table E)	937
Savings (end of December)	Nil
Approved Deferrals/Transfers (Table F)	1,041
Proposed Deferrals/Transfers (Table G)	2,028
Proposed Carry Forwards to 2016/17 (Table H)	950

## Grants and Income Received in Advance

The following is a list of grants and income received in advance in 2014/15 that was not carried forward and/or included in the 2015/16 Capital Budget, to be adjusted at the MYR:

Table B - Grants and Income in Advance	\$'000
Melbourne Water Corridors of Green     (Melbourne Water grant)	28
<ul> <li>Cleaner Yarra River Hotspots Program (Income received in advance for works to be undertaken in 2015/16)</li> </ul>	16
<ul> <li>Mullum Mullum Highball Facility (SRV contribution received in advance for works to be undertaken in 2015/16)</li> </ul>	38
<ul> <li>Neighbourhood Activity Centres (Dep't of Justice grant received in advance for works to be undertaken in 2015/16)</li> </ul>	15
ADS Equipment     (DHS Grant)	52
<ul> <li>Deep Creek Reserve Floodlights (SRV grant)</li> </ul>	22
Total	171

## **Additional Grants and Income**

The following is a list of additional grants and income that was not included in the current program, for works to be undertaken in 2015/16, to be adjusted at the MYR:

Table C - Additional Grants and Income	\$'000
<ul> <li>Aquarena Master Plan Implementation (\$500K SRV grant and \$73K Taxi grant - Dep't of Transport).</li> </ul>	573
Zerbes Reserve Floodlighting     (\$40K club contribution)	40
<ul> <li>AMS Buildings - Wonga Park Tennis Club (Club contribution)</li> </ul>	95
<ul> <li>Road Management Strategy Upgrades - Tindals Road Stage 2 (Roads to Recovery Income - claim from 2014/15)</li> </ul>	371
<ul> <li>Sportsground Refurbishment Program - Wonga Park Reserve (Club income)</li> </ul>	55
Street Furniture Through City     (Sustainability Victoria)	4

<ul> <li>Highball Facilities         (\$877K Accumulated funding set aside for the refurbishment of indoor stadiums         previously managed by the MRA, and         \$10K contribution from Park Orchards Primary School towards the refurbishment of         Park Orchards Community Centre).</li> </ul>	887
AMS Sportsground Refurbishment (Club contributions - East Doncaster and Manningham Cricket Clubs)	18
Montessori Early Education Centre     (Pre School contribution)	88
Manningham Community Health - Stride     (Manningham Community Health contribution)	83
<ul> <li>Neighbourhood Activity Centres - Jackson Court Stage 3 (State Government graffiti prevention grant)</li> </ul>	25
Yarra Street Pride of Place     (Bakery contribution)	40
Road Management Strategy Upgrades     (Additional Roads to Recovery Income - Fuel Excise increase)	318
Mullum Mullum Highball Facility     (Melbourne Water grant)	53
Deep Creek Reserve Floodlights     (club contribution)	11
Total	2,661

## Grants and Income Removed From the Budget (2015/16 MYR)

The following is a list of grants and income that will not be received this financial year, to be adjusted at the 2015/16 MYR:

Table D - Grants & Income Removed From the Budget	\$'000
Park Avenue Reserve Synthetic Soccer Pitch     (\$10K SRV grant and \$100K club contribution to be received in 2016/17)	(110)
Sheahans Road Highball Facility     (\$500K State Government grant to be claimed in 2016/17 and \$600K club contribution     will not be received this financial year.	(1,100)
Total	(\$1,210)

## Carry Forwards / Budget Adjustments (2015/16 MYR)

The following is a list of carry forwards/adjustments from 2014/15 that were not included in the 2015/16 budget, and will be adjusted at the 2015/16 MYR:

Table E - Additional Carry Forwards/ Adjustments	\$'000
AMS Buildings - Wonga Park Tennis Club Refurbishment	133
IT eLearning Software	20
Doncaster Hill Open Space	40
Yarra Street Pride of Place	60
Neighbourhood Activity Centres - Jackson Court Stage 3	74
Advanced Design Fees - Porter Street and Taroona Avenue	27
<ul> <li>New Footpath Construction (PPN) - Bowmore Ave, Springvale Road, Tresize Ave and Yarra Street</li> </ul>	56
Stintons Former Landfill Site (Rehabilitation)	98
Energy Efficiencies	70
Road Management Strategy Traffic & Road Use - Heads Road	79
Traffic Management LATM Construction - Beverley Street	20

Bicycle Strategy - Park Road and Serpells/Tuckers Road	10
Drainage Strategy - Delatite Court and Gregory Court	108
AMS Public Art Conservation	22
Ted Ajani Reserve Protective Netting	15
Tom Kelly Athletics Track - Replacement of Hammer Throw and Discuss Throwing Cage	43
Zerbes Reserve Floodlighting	27
ADS Equipment	35
Total	937

### **Approved Transfers**

The following is a summary of approved transfer of capital funds to enable additional progress and effective utilisation of funds is made under the Capital Works Program is summarised below:

Table F - Approved Transfers	\$'000	Comments
Aquarena Master Plan Implementation	997	Transfer of \$300K from Drainage Strategy (Line 27), \$200K from Road Management Strategy Upgrades (Line 16), \$300K from Leeds Street Indented Parking Bays (Line 11), \$97K from Donvale Reserve Pavilion (Line 49) and \$100K from Sheahans Road Reserve Upgrade (Line 60). Note: The transferred amounts are to be restored to these projects in 2016/17 or later years by adjustments to other project budgets and cash flows
<ul> <li>Implementation of Horse Riding Strategy</li> </ul>	44	Transfer of \$44K from Doncaster Hill Streetscape infrastructure (Line 88) following the transfer of funds in 2014/15 from the Horse Riding Strategy for the installation of lighting at Doncaster Hill.
Total	1,041	

## **Proposed Transfers**

The transfer of funds is required on a number of projects in order to address contractual requirements and/or to meet asset and service needs. Some of the more significant transfers include; Mullum Mullum Highball Facility, Advanced Design Fees, Stintons Reserve Former Landfill Site, Civic Centre/Depot Minor Upgrades, and Zerbes Reserve Floodlighting.

The Mullum Mullum Highball Facility stage 1 car park and early works have been tendered and in order to undertake these works this financial year \$1.2 million of the total project budget needs to be brought forward to enable the works to be completed. It is proposed, that in order to advance the project and meet contractual requirements, that funds from the proposed carry forward amount for Colman Park Pavilion, Park Avenue Reserve Synthetic Soccer Pitch, and AMS Buildings - Swanston Street Gym projects be transferred to the Mullum Mullum Highball project, and that the transferred amounts be restored to the carry forward projects in 2015/16.

Following a recent announcement from the Minister for Infrastructure and Regional Development that councils across Australia will receive extra funding over the next two years for the Roads to Recovery (R2R) Program following the reintroduction of the Consumer Price Index-linked fuel excise, Manningham will receive an additional \$318K this financial year and a further \$854K in 2016/17.

The R2R Program allows councils to directly fund local road projects based on local needs and Manningham has utilised its R2R funds for the widening and upgrade of the link road network identified in its Road Improvement Strategy. It is proposed, that as a result of the additional R2R funding, that some of the Council funds currently allocated in the Road Management Strategy Upgrades Program be transferred to other projects where funding shortfalls have been identified.

Further to this, \$435K of surplus funds has also been identified in the Road Management Strategy Upgrades Program due to delays in finalising the King Street/Reynolds Road swap with VicRoads. As a result, the proposed alteration of services in King Street will not be completed this financial year and are now scheduled to be undertaken in 2016/17, to be funded from next year's program allocation. The proposed transfer of funds from the Road Management Strategy Upgrades Program will not impact on the overall delivery of programmed works.

In order to progress the Advanced Design Fees project, additional funds are required to engage a temporary Project Engineer to assist with the forward design of various road and drainage projects. It is proposed that funds be transferred from Road Management Strategy Upgrades where surplus funds have been identified.

Additional funds are required to complete the Stintons Reserve Former landfill site works to meet contractual arrangements following variations (increases in cost) due to additional electrical and mechanical service works and unforecast latent soil conditions created by contaminated soil. It is proposed that funds be transferred from Road Management Strategy Upgrades.

Following a recent WorkSafe audit of the Depot, a number of actions were identified that required urgent works to be undertaken of the Depot yard. Urgent works were also carried out in the Executive area of the Civic Centre to address Electromagnetic Radiation (EMR) issues that had been identified. It is proposed that funds be transferred from the Civic Centre Draught Proofing project, which has been deferred to enable a further review and evaluation of the benefits of carrying out draught proofing works following the recent replacement of external windows at the Civic Centre, and future relocation of the cooling towers, which are scheduled for 2016/17.

In order to complete the Zerbes Reserve Floodlighting project and meet contractual requirements, additional funds are required to consolidate the land titles and upgrade the power supply to the reserve. It is proposed that funds be transferred from Road Management Strategy Upgrades.

The proposed transfers required to enable additional progress and effective utilisation of funds is made under the Capital Works Program is summarised below:

Table G - Proposed Transfers	\$'000	Comments
Mullum Mullum Highball Facility	1,100	Transfer of \$345K from Colman Park Pavilion (Line 48), \$585K from Park Avenue Reserve Soccer Pitch (Line 57), and \$170K from AMS Buildings - Swanston Street Gym (Line 82). Note: The transferred amounts are to be restored to these projects in 2016/17 by adjustments to other project budgets and cash flows.
Advanced Design Fees 2016/17	184	Transfer of \$184K from Road Management Strategy Upgrades (Line 16)

Stintons Reserve Former Landfill Site (Rehabilitation)	190	Transfer of \$190K from Road Management Strategy Upgrades (Line 16)
Road Safety Improvements - Local Roads	30	Transfer of \$30K from Road Management Strategy Upgrades (Line 16)
Road Safety Improvements - Link and Collector Roads	29	Transfer of \$29K from Road Management Strategy Upgrades (Line 16)
<ul> <li>Road Management Strategy - Traffic and Road Use</li> </ul>	21	Transfer of \$2K from Road Management Strategy Upgrades (Line 16) and \$19K from Drainage Strategy (Line 27)
Road Traffic LATM Construction	21	Transfer of \$21K from Drainage Strategy (Line 27)
Thompsons Road Retaining Wall	21	Transfer of \$21K from Drainage Strategy (Line 27)
Civic Centre / Depot Minor Upgrades	94	Transfer of \$94K from Civic Centre Draught Proofing (Line 10).
Doncaster Quarry	20	Transfer of \$20K from Civic Centre Draught Proofing (Line 10).
Wonga Park Reserve (sewer backlog works)	36	Transfer of \$36K from Road Management Strategy Upgrades (Line 16).
Zerbes Reserve Floodlighting	176	Transfer of \$176K from Road Management Strategy Upgrades (Line 16).
Bulleen Park Canteen / Store	37	Transfer of \$37K from Road Management Strategy Upgrades (Line 16).
Invoice Scanning	52	Transfer of \$52K from Road Management Strategy Upgrades (Line 16).
AMS Project Management and Administration	17	Transfer of \$17K from Road Management Strategy Upgrades (Line 16).
Total	2,028	

## Proposed Carry Forwards (2016/17)

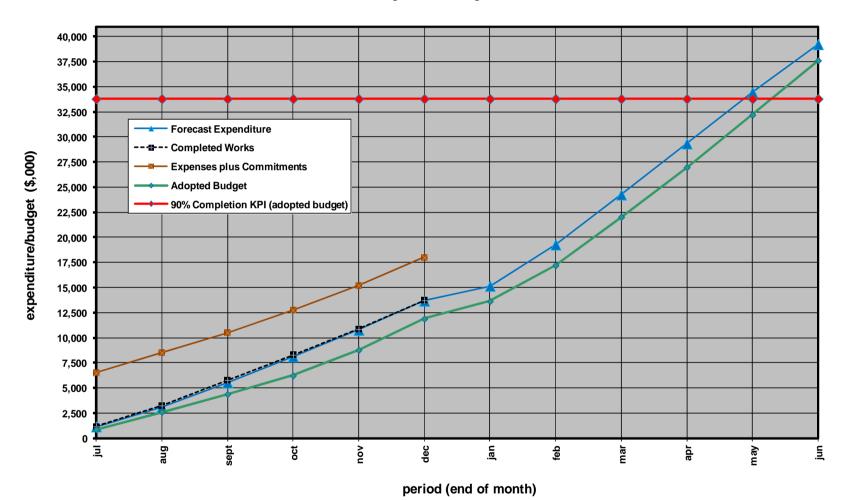
The following is a list of proposed carry forwards for 2016/17:

Table H - Proposed Carry Forwards	\$'000	Comments
Energy Efficiencies	130	In order to obtain maximum benefit and value with the replacement of street light fittings that will result in a reduction in Council's operating costs, it is proposed that the works be undertaken over a two year period resulting in the need to carry forward funds to complete the project in 2016/17.

<ul> <li>Drainage Strategy Implementation (Bolin Bolin Wetlands</li> </ul>	251	Negotiation delays have been encountered in seeking resolution from the external funding partners regarding the current funding shortfall and the ongoing operational costs. As a result, the project will not be sufficiently advanced to enable the current allocation of funds to be spent this financial year resulting in the need to carry forward \$251K to complete the project in 2016/17.
Contract and Project Management System	200	The project is presently focussed on improving and maturing project management disciplines and processes that will ultimately translate into a corporate wide technology solution. The project will not be sufficiently advanced due to project planning and internal resourcing issues to enable the entire allocation of funds to be spent this financial year.
<ul> <li>Park Avenue Reserve Synthetic Soccer Pitch</li> </ul>	169	Project planning and consultation delays have been encountered with the club in finalising the scope of works, which will also need to undertaken during the non sporting season (late autumn and winter) when disruption to the club and sports ground users will be minimised. As a result, the project will not be sufficiently advanced to enable the majority of funds to be spent this financial year.
Sheahans Road Highball Facility	200	The successful delivery of the project is dependent on a contribution of \$600K from the Bulleen Templestowe Basketball club, which is required prior to the signing of the contract to commence works. The project will not be sufficiently advanced to enable the majority of funds to be spent this financial year.
Total	950	

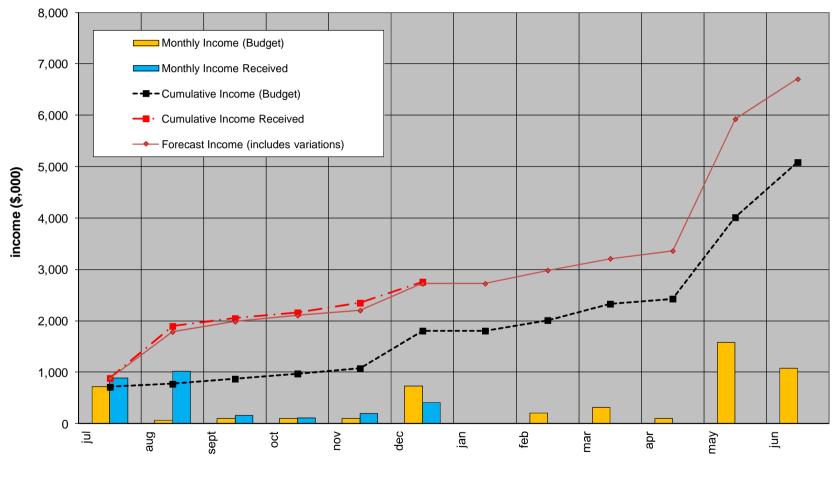
## **Capital Expenditure**

Attachment A



## **Capital Works Income**

Attachment B



period (end of month)

#### CAPITAL WORKS PROGRAM 2015/2016

ATTACHMENT C
--------------

Bus DESCRIPTION OF WORKS Case			PROJECT ADV.	PROJECT	ADOPTED BUDGET 2015/16	PROPOSED MY REVIEW BUDGET	CURRENT EOY FORECAST	YTD BUDGET	YTD ACTUAL Inc cash payments plus accruals	YTD VARIATION Budget Vs Forecast	YTD INCOME	Conc	ept	Plannin Approv		Desigr Specit		Tend		Const		Comments
No.		_	ADV.	MANAGER	\$'000	\$'000	\$'000	\$'000	\$'000	\$'000	\$'000	Start	End									
Ge	neral Infrastructure		l.																			
304 Foo	otpath Construction - Council Properties	F'cast	R Woodlock	C Sfetkidis	59	59	59	25	6	19		SEP	SEP 3	SEP (	ост о	ст (	ост о	ост	JAN	JAN	MAR	Marginal delay
	Springvale Road - Footpath to Bus Stop (North of Parklands Close)	15																				
	Anderson Creek Road - Between Tidcombe Crescent and Paltarra Crt	20																				
	Heidelberg Warrandyte Road - East of Sunset (Repairs)	10																				
	Fees	14																				
	r Park Reserves Upgrades	F'cast	J Young	G Coster	24				8	2		-	-	-	-	-	-	-	-	SEP		
	ior Capital Works Program	F'cast	R Woodlock	C Sfetkidis	177	177	177	69	60	9		JUL	AUG /	AUG 8	SEP O		DEC	DEC	FEB			Marginal delay
	Victoria Street - Retaining Wall	36																		JUL	AUG	Practical completion
	Landscape Drive and Serpells Road - Pram Ramps	15																				
	Cassowary Street Pram Ramps at School Crossing	5																				
	Knees Road / Park Road Intersection (Installation or Kerbing)	6	-																			
	Tidcombe Reserve - Way Finding Signs	2	-																			
	Bulleen Plaza - Bicyle Racks	3																				
	Heidelberg Warrandyte Road / Deep Creek Reserve - Zebra Crossing	2																				
+	Leeds Street at Tristania - Pram Crossing	4																				
+	Ayre Street at Timber Ridge - Pram Crossing	6																				
	Gregory Court - Modifications to Pram Ramps	8																				
	Templstowe Village Works - Installation of Pram Ramps	15																				
	MC2 - Splitter Isalnd at Basement Entrance Car Park	8																				
	Springvale Road - Pedestrian Refuge	30																				
	Daniel Court to Brucedale - Earth Works.	5																				
	Fees	32										-	-	-	-	-	-	-	-		-	
180 Adı	vanced Design Fees 2016/17 Capital Works	F'cast	R Woodlock	C Sfetkidis	500	711	711	97	120	-23												
	Jumping Creek Road Stage 1 (D)	73										-	-	-	- N	ov .	JUN	-	-	-	-	Marginal delay
	Jumping Creek Road Stage 2 C&P	90										-	- 1	FEB 、	IUN	-	-	-	-	-	-	
	Anderson St (Porter St to James St) (D)	90										-	-	-	- D	EC 、	JUN	-		-		Marginal delay
	Porter St (Roscoe to Templemore) (D)	27										-	-	-			JUN	-	-	-		Marginal delay
													_				-					marginan delay
	Taroona Ave PPN (Heidelberg Warrandyte Rd to Everard) (D)	18										-					JUN	-	-	-	-	
	King Street Outfall Drain - Apple Blossum Drainage Improvements (P&D)	47										-			DEC D	_	JAN	-	-	-	-	
	South Valley Road Drainage Scherne (Design)	9										-	- 1	MAR	IUN M	IAR A	APR	-	-	-	-	
	Innasfallen Avenue	28										-	-	-	- J	UL A	AUG	-	-	-	-	Practical Completion
	Old Yarra Road (Arunga Drive to Wonga Park Reserve) PPN	15										JAN	FEB	FEB 、	IUN N	IAY 、	JUN	-	-	-	-	
	Blackburn Road Service Road (Maxia Road to School Crossing) PPN	20										MAR	MAR	MAR	AAY N	IAY 、	JUN	-	-	-	-	
	Tram Road - U Turn Facility (Between Easern Freeway and Merlin)	40										FEB	FEB I	FEB N	AAY N	IAY 、	JUN	-	-	-	-	
	Tram Road / Merlin Drive - Signalised Intersection Improvements	55										JAN	JAN I	FEB	IUN J	UN 、	JUN	-	-	-	-	
	Reynolds Road	15										JAN	JAN .	JAN	IUN J	UN .	JUN	-	-	-	-	
	Temporary Project Engineer Charges	184																				
354 Ne	w Footpath Construction (PPN)	F'cast	R Woodlock	C Sfetkidis	1,101	1,157	1,157	609	562	47												
	Bowmore Ave PPN	70										-	-	-	-	-	-	-	-	JUL	ост	Practical Completion September
	Springvale Rd (Serpells to South of Wallace)	170										-	-	-	-	-	-	-	-	JUL	NOV	Practical Completion September
	Springvale Rd (Retirement Village to Leslie)	14										-	-	-	-	-	-	-	-			Practical Completion September
+	Tresize / Brackenbury / Anderson	170										-	-	-		-			ОСТ			• • •
	Yarra Rd	277										-		-	_	-						Practical Completion
1		211										-	-	-	-					001	MAR	

Line	Bus	DESCRIPTION OF WORKS		PROJECT	PROJECT	ADOPTED BUDGET	PROPOSED MY REVIEW	CURRENT EOY	YTD BUDGET	YTD ACTUAL Inc cash payments	YTD VARIATION	YTD	0		Planning /	De	esign /	Ter	nder /	Con	istruct /	Comments
No.	Case No.			ADV.	MANAGER	2015/16 \$'000	BUDGET \$'000	FORECAST \$'000	inc variat's \$'000	plus accruais \$'000	Budget Vs Forecast \$'000	INCOME \$'000	Con Start	End	Approvals Start End	S	pecify		End		End	-
		Parker Street - Union to Ruffey	120										-	-		-						Marginal delay
		Park Road - Pram Ramps	20										-	-		OCT	г ост	ост	DEC	DEC	FEB	Marginal Delay
		Serpells Road (Sarah Crescent to School Crossing) PPN (C,P & D)	65										FEB	MAR	MAR APF	R APF	R MAY	′ -	-	-	-	
		Pram Ramps On PPN - Various Locations	40										-	-		OCT			DEC	JAN	MAR	Marginal Delay
		Park Road - Paving Under Guard Rail	40										-	-		-	-	AUG	SEP	SEP		Practical Completion
		Harris Gully Road - Service Road (Balance of Fees and Landscaping)	15										-	-		JAN	I FEB	FEB	MAR	MAR	MAY	
6	PB Stir	tons Reserve Former Landfill Site (Rehabilitation)		R Woodlock		102	390	390	250	305	-55											\$98K carry forward adjustment from 2014/15
		Leachate Management System (Ponds)			C Sfetkidis								-	-		-	-	-	-	JUL	NOV	Practical Completion
		Leachate Management (Electrical & Mechanical)											-	-		JUL	. AUG	AUG	SEP	SEP	NOV	Equipment testing issues to be resolved
7	311 En	argy Efficiencies		R Woodlock	S Nanoo	325	265	265	120	139	-19		-	-		-	-	-	-	JUL	JUN	\$70K carry forward adjustment from 2014/15. In order to obtain maximum benefit and value with the replacement of street light fittings that will result in a reduction in Council's operating costs, it is proposed that the works be undertaken over a two year period resulting in the need to carry forward.\$130K to complete the project in 2016/17.
8	312 Wa	ter Initatives	F'cast	D Bolzonello	S Brink	118	118	118	15	25	-10											
		BESS - Water Calculator	15										-	-		JUL	JUN	-	-	-	-	
		Zerbes Reserve Toilet Block - Stormwater Recycling	20										JUL	SEP	OCT NO	/ DEC	MAR	FEB	APR	APR	JUN	Surveyor delays
		Rieschiecks Reserve Filter Replacement	15										-	-		-	-	JUL	JUL	AUG	SEP	Practical Completion
		Existing WSUD Assets - Design Alterations	68										JUL	SEP	SEP OC		T DEC	DEC	FEB	FEB	JUN	Project ahead of schedule
9	PB Cle	aner Yarra Litter Hotspots Program		D Bolzonello	L Lee	66	82	82	25	0	25	72	JUL	SEP	SEP OC		T DEC	DEC	FEB	FEB	MAY	\$16K additional income received in 2014/15. Marginal delay
10	404 Dra	ught Proofing Civic Offices (Duct Celing works)		V Williamson	J Miller	114	0	0	0	0	0											Project deferred to 2016/17. Awaiting amended BC to enable a further review and evaluation of the benefits of carrying out draught proofing works tollowing the recent replacement of external windows at the Crivic Centre and future relocation of the cooling towers scheduled for 2016/17.
11	424 Lee	eds Street Indented Parking Bays		R Woodlock	C Sfetkidis	300	0	0	0	0	0											Project deferred to 2016/17.
		insport																				
12		nping Creek Rd - Road Management Strategy	F'cast	R Woodlock	C Sfetkidis	20	20	20	20	10	10											
		Service Alterations	20										-	-		-	-	-	-	JUL	JAN	
		ad System Improvements (Open Culvert Rehabilitation)		N Castauro	R Troiano	59	59	59		15			-	-		-	-	-	-	AUG	FEB	
14	S3 R0	ad Safety Improvements - Local Roads	F'cast	R Woodlock	C Sfetkidis	105	135	135	20	10	10					_	_		050	055	DEC	
		Whittens Lane Turn Area	118										-	-		-	-	AUG				Marginal delay. Works to commence in January,
		Heidelberg Warrandyte Road Near Templemore - Pedestrian Refuge	13										-	-		-	-	-	-	JUL	AUG	Practical Completion - streetlighting and balance of fees
		Heidelberg Warrandtye Road Near Hadley Court - Pedestrian Refuge	4																			Balance of fees
15	S6 Ro	ad Safety Improvements - Collector & Link Roads	F'cast	R Woodlock	C Sfetkidis	89	118	118	89	110	-21	70										
		Manningham Disc - Entrance to Car Park (Springvale Road)	98										-	-		-	-	SEP	ОСТ	ОСТ	DEC	Practical Completion November
		Blackburn Road - Pines Shopping Centre	10										JAN	JAN	JAN MAR	R MAR	R MAR	MAR	APR	APR	JUN	
		Fees	10																			
16	S7 Ro	ad Management Strategy Upgrades - Council Link	F'cast	R Woodlock	C Sfetkidis	2,602	2,338	2,338	1,111	1,045	66	76										\$371 R2R income to be claimed in 2015/16. Additional \$381K of R2R income to be received in 2015/16 - reintroduction of the fuel excise.
		King Street Service Alterations	400										-	-		SEF	JUN	-	<u> </u>	-	-	income to be received in 2015/16 - reintroduction of the fuer excise.
		Tindals / Stintons Roundabout Balance of Fees	11										-	-			-	-	-		-	Balance of Fees
$\left  \right $	+	Tindals Road - Stage 2 (including street lighting)	1367										-			-		-	-			
$\left  \right $	+	Heads Rd / Whitefriars Way - Roundabout	370										-	-			MAD				JUN	
$\left  \right $	+																					
	+	Heads Rd Wattamolla - Intersection Treatment	190										-	-		JUL	. 001	OCT	DEC	DEC	MAR	
17	S1 Ro	ad Management Strategy - Traffic and Road Use	F'cast	R Woodlock	C Sfetkidis	151	251	251	110	85	25											\$79K carry forward adjustment from 2014/15
		Heads Rd - Widening on Bends & Safety Improvements	107										-	-		JUL	. ОСТ	ОСТ	NOV	NOV	/ MAR	Marginal delay
		Heads Road - Blister Island	98										-	-		-	-	-	-	JUL	AUG	Practical completion
		Beverley Street - Speed Hump at School Crossing	25										-	-		-	-	NOV	DEC	DEC	FEB	
18	S6 Tra	ffic Control Devices Council Link (Arterial)	F'cast	R Woodlock	C Sfetkidis	59	59	59	59	67	-8	42										
18	S6 Tra			R Woodlock	C Sfetkidis	59	59	59	59	67	-8	42	-	-	• •	-	-	NOV	DEC	DEC	FEB	

Line Bus No. Case No.	DESCRIPTION OF WORKS		PROJECT ADV.	PROJECT MANAGER	ADOPTED BUDGET 2015/16 \$'000	PROPOSED MY REVIEW BUDGET \$'000	CURRENT EOY FORECAST \$'000	YTD BUDGET inc variat's \$'000	YTD ACTUAL Inc cash payments plus accruals \$'000	YTD VARIATION Budget Vs Forecast \$'000	YTD INCOME \$'000		End	Planning Approval Start Er	s S	Design / Specify	Pro	nder / ocure End		truct / ement	Comments
NO.	Lawford Rd - Turning Area	59			\$ 000	\$ 000	\$ <b>000</b>	÷ 100	\$ 500	÷ 000	÷ 000	-	-				-	-		AUG Practical	completion
19 S3	Traffic Control Devices Local Roads	F'cast	R Woodlock	C Sfetkidis	35	35	35	0	20	-20	26	JUL	AUG	AUG SI	EP SE					MAY Marginal of	
	Blackburn Rd & May St	15																			
	Richard Street and Hillveiw Parade	13																			
	Fees	7																			
20 S3	Traffic Management LATM Construction	F'cast	R Woodlock	C Sfetkidis	165	206	206	15	15	0	86	5								\$20K carr	y forward adjustment from 2014/15
	Beverley Street / Kara Street - Roundabout	95										-	-			-	ост	NOV	DEC	APR Marginal of	Jelay
	Beveley Street / Milan Street - Roundabout	90										-	-			-	ост	FEB	FEB	APR Marginal of	jelay
21 313	Additional Street Lighting Council		R Woodlock	S Nanoo	47	47	47	28	30	-2		-	-			_	-	-		JUN	
	Street Lighting Replacement Program (Low Energy Lighting)		R Woodlock	S Nanoo	32		32	15	5	10		-	-				-	-		JUN	
	Bicycle Strategy Implementation	F'cast	R Woodlock	C Sfetkidis	474	484	484	93	20			,									y forward adjustment from 2014/15
20 01				o oronnaio			101		20	10	201					T NO					
	Park Road Shared Path (Paddys Lane to Creek)	170										-	-							APR Marginal of	elay
	Serpells Rd / Tuckers Rd	70										-	-	- ·	- 00	T MAY	′ -	-	-	-	
	Ruffey Lake Park - Asphalt Works	10										-	-			-	-	-	NOV	DEC	
	Blackburn Road - Between Anderson Creek Road and Zerbes Reserve	50										NOV	NOV	NOV DE	EC JAI	N JAN	JAN	FEB	FEB	APR Marginal of	ielay
	Church Road Between Doncaster Road and Ibis Street	41										NOV	DEC	DEC JA	AN JAI	N FEB	FEB	MAR	MAR	MAY Marginal of	lelay
	George Street - Windamere to Blackburn Road.	140										JAN	JAN	JAN FE	EB FE	B MAR	MAR	APR	APR	JUN	
	Denhert Street Shared Path - Balance of Fees	3										-	-			-	-	-	-	- Balance o	f Fees
24 118	Bus Bay Construction	F'cast	R Woodlock	C Sfetkidis	47	47	47	0	5	-5	36	5									
	Homestead Road - South of Jumping Creek Road	47										JAN	FEB	JAN FE	EB FE	B MAR	R MAR	APR	APR	JUN	
25 181	Bus Shelter Intallation	F'cast	R Woodlock	C Sfetkidis	50	50	50	0	0	0											
	69 Thompsons Road	50										SEP	OCT		ON NO	V DEC	DEC	JAN	JAN	FEB	
	Drainage																				
26 S2	Miscellaneous Drainage Improvements	F'cast	R Woodlock	C Sfetkidis	213	213	213	80	40	40		JUL	SEP	SEP DE	EC DE	C FEB	FEB	MAR	MAR	JUN	
	486 Ringwood Warrandyte Road	35																			
	1A Pinnacle Crescent	20																			
	Byson Road	12																			
	42 Granard Avenue	14																			
	5 Pinewood Drive	15																			
	2 & 6 Mozart Circle	10																			
	15 Beauty Gully Road	8																			
	54 Millicent Street	5																			
	4 Masonic Avenue	5																			
	29-31 Alva Avenue	15																			
	37-39 North Valley Road	5																			
	308 Yarra Road	15																			
	Subdivision Works	16																			
	Fees	38																			
27 S2	Drainage Strategy	F'cast	R Woodlock	C Sfetkidis	3,183	2,679	2,679	210	172	38										\$108K ca	rry forward adjustment from 2014/15.
	Bolin Bolin Wetlands	1000									318	3 -	-		<del>.</del> -	-	SEP	NOV	NOV	JUN external fu ongoing o advanced	on delays have been encountered in seeking resolution from the andrap partners regarding the current funding shortfall and the perational costs. As a result, the project will not be sufficiently to enable the current allocation of funds to be spent this financial ting in the need to carry forward \$251K to complete the project in the project in the set of the set of
	Flood Mapping	60										-	-			-	DEC	FEB	FEB	MAY	
	Delatite Court Erosion	60										-	-			-	-	-	JUL	NOV Practical	Completion September
	Gregory Court	635										-	-	JUL D	EC -	-	DEC	FEB	FEB	MAY Project al	lead of schedule

						PROPOSED	CURRENT	YTD	YTD ACTUAL	YTD											
Line Bus No. Case	DESCRIPTION OF WORKS		PROJECT ADV.	PROJECT MANAGER	2015/16	NY REVIEW BUDGET	EOY FORECAST	BUDGET inc variat's	Inc cash payments plus accruals	VARIATION Budget Vs Forecast	YTD INCOME		ncept	Plannir Approv	als	Desi Spe	cify	Pro	nder / Icure	Constru Implem	ent
No.	Thea Grove	31			\$'000	\$'000	\$'000	\$'000	\$'000	\$'000	\$'000	Start	End	Start	End	Start	End	Start	End	Start	AUG Practical Completion
	Park Road Outfall Drain	31										-	-	-	-			-	-		JUL Practical Completion
	37 Feathertop Drive	3										-	-	-	-	-		-			AUG Practical Completion
	Rosella / Cassowary Stage 2	10										-	-	-	-		-	-	-		OCT Practical Completion September
	Birrarung Park Landscaping	40										-	-	-	-	-				FEB N	
	Porter Street Landscaping	25										-	-	-	-	-			MAY		JUN
	Devon Drive	205										-	-	-	-	-	-			OCT I	
	King Street - Outfall Stage 1	74										-	-	-	-	-				MAR	
	Melbourne Hill Road Drainage Scheme (C,P & D)	190										DEC					JUL	-	-	-	-
		260															FEB				- JUN Marginal delay
	10 Prospect Road - Drainage Improvements	50														FEB			APR		JUN Marginal delay
	Oban Road Culvert Works	50													FEB						
	4-6 Yarra Street	5										-	-	-	-	-	-	-	-	-	- Balance of fees
	Streetscape			<b>D</b> O: 1																	
28 324	Streetscape Improvement	⊢'cast	V Williamson	P Goodison	351	351	351	94	70	24											
$\vdash$	Street tree planting & tree removals											-	-	-	-	-	-	-	-		JUN
	Paving of traffic islands											-	-	-	-	-	•	-	-		JUN
	Streetscape Improvements - Tree Planting		V Williamson	P Goodison	68	68	68		14	2		-	-	-	-	-	-	-	-		JUN
	Subdivisions Street Tree Planting		V Williamson	P Goodison	47	47	47	13	10	3		-	-	-	-	-	-	-	-	JUL	JUN
	Townscape Schemes																				
31 100	Street Furniture Throughout City	F'cast	V Williamson	M Banks	89	93	93	0	15	-15	12	2									
	SV Grant & Kepp Australia Beautiful grant for prototype bins	44										-	-	-	-	JUL	DEC			MAR	
	Standard seats, bins, bike racks & drinking fountans	49										-	-	-	-	-	-	AUG	APR	NOV .	JUN
32 104	City Signage Project	F'cast	V Williamson	P Goodison	53	53	53	10	15	-5											
	Shopping Centre Signage	5										-	-	-	-	SEP		-	-		FEB
	Open Space & facilities signage	23										-	-	-	-		APR	-	-		JUN
	Trail and interp signage (not stencils)	25										-	-	-	-	SEP	OCT	-	-	FEB	FEB
	Neighbourhood Activity Centres																				
33 272A	Neighbourhood Activity Centres	F'cast	V Williamson	M Banks	670	784	784	270	250	20	15	5									\$74K carry forward adjustment from 2014/15. \$15K aditional income received in advance in 2014/15. Additional \$25K State grant to be receive in 2015/16
	Jackson Court - Stage 3	200										-	-	-	-	-	-	-	-	JUL	NOV Practical completion September
	Jackson Stage - Stage 4	300										-	-	и тоо	VOV	NOV	MAR	DEC	FEB	FEB 、	JUN Marginal delay
	Tunstall Square Stage 1	20										-	-	-	-	-	-	-	-	JUL	AUG Practical completion
	Tunstall Square Stage 2	222										AUG	OCT	1 ТОО	VOV	NOV	DEC	JAN	MAR	MAR	JUN
	Fees	17																			
	Local Activity Centres																				
34 272B	Local Activity Centres	F'cast	V Williamson	M Banks	99	99	99	20	25	-5											
	Lucky Corner	25										-	-	-	-	-	-	-	-	JAN	FEB
	Templestowe Village	74																			Timelines TBC
	Linear Parks																				
35 284	Mullum Mullum Linear Park Stage 3	F'cast	V Williamson	P Goodison	1,391	1,391	1,391	163	150	13	(										
	Footbridge & Trail Construction	1100										-	-	JUL	SEP	SEP	ОСТ	AUG	ОСТ	OCT	JUN
	Other Management Plan Actions	266										-	-	-	-			SEP	FEB	ост .	JUN Marginal delay
	Bushland Management	25										-	-	-	-	-	-	-	-	JUL .	JUN
36 337	Mullum Mullum Creek Linear Park Stage 1/Currawong	F'cast	V Williamson	P Goodison	170	170	170	5	5	0											
	Path Upgrades	80										SEP	ОСТ	NOV	FEB	ост	NOV	FEB	FEB	MAR	МАУ
	Signage	64											NOV	-	-					FEB 、	
	Other Management Plan Actions	14										-	-	-	-	-	-	-	-	FEB .	
				1					I	1										,	

CAPITAL WORKS PROGRAM 2015/2016

ATTACHMENT	C
------------	---

Line	Bus DESCRIPTION OF WORKS		PROJECT	PROJECT	ADOPTED BUDGET	PROPOSED MY REVIEW	CURRENT EOY	YTD	YTD ACTUAL Inc cash payments	YTD VARIATION	YTD		Pla	nning /	Desigr	n/	Tend	er/	Constru	ct/ Comments
	Case DESCRIPTION OF WORKS		ADV.	MANAGER	2015/16 \$'000	BUDGET \$'000	FORECAST \$'000	inc variat's \$'000	plus accruals \$'000	Budget Vs Forecast \$'000	INCOME \$'000	Conce Start	nt	provals	Specif	fy	Proc	ure	Implem Start	ent
	Bushland Management	12										-		-	-	-	-	-		JUN
	Open Space																			
37	279 Bushland Management Strategy	53	J Young	A Graydon	53	53	53	26	23	3	3	-		-	-	-	-	-	AUG	JUN
38	333 Implementation of Concept Plans	35	V Williamson	P Goodison	35	35	35	25	14	11	I	-		-	AUG	JAN C	ост	MAR	ост .	JUN
39	331 Miscellaneous Open Space Projects	21	V Williamson	P Goodison	21	21	21	14	15	-1	I	-		-	-	- (	ост	JUN	JAN J	JUN
40	332 Open Space Development Program (prev Land Purchases Open Space)	F'cast	V Williamson		300	300	300	0	0	C	0									
	Whitefriars College Land purchase	150		P Goodison								-		-	-	-	-	-	DEC	DEC Marginal delay
	Westwood Reserve	85		A Bunbury								SEP (	оои тос	/ DEC	NOV	FEB N	1AR	MAR	APR .	JUN
	Glenda Reserve	65		A Bunbury								SEP (	оол тос	/ DEC	NOV	FEB N	IAR	MAR	APR .	JUN
	Community Services																			
41	151 Aquarena - Master Plan Implementation	F'cast	J Young		5,163	6,733	6,733	4,928	4,950	-22	2 (	)								\$500K SRV income and \$73K Taxi Grant to be claimed in 2015/16.
	Stage 4, 5 & 6			B Gaiotto								-		-	-	-	-	-	JUL	JUN
42			G Cleave	M Banks	67	67	67	0	0	ſ			SEP SEP	P OCT	ост .	JAN F	DEC	FEB		MAY Project progressing ahead of schedule
43		+	G Cleave	G Cleave	21		21	17	12	5	5	-		-			-	-		JUN
	322 Replace Play Equipment CC Facilities	+	M Foard	J Smith	21			10	6	4		-		-	-		-	-		JUN
		+	M Foard	J Smith	35			10	18	۱		-		-	-		-	-		JUN
	240 Yarra St - Pride of Place	Final			330		430	10	20				_							
46	240 Yarra St - Pride of Place			P Goodison	330	430	430	15	20	-5										\$60K carry forward adjustment from 2014/15
	New Toilet Block at Bakery	220										-		-	-		_			MAR Marginal delay. Subject to Melbourne Water Approval (Flood Plan) a land aquisition. Additional \$40K received from the Bakery.
	Streetscape works - west of roundabout	160										OCT (	тоо тос	JAN	JAN F	FEB F	EB	APR	APR .	
	Museum path	10																		Timelines TBC
	Parks & Recreation																			
47	343 100 Acres Reserve Management Plan	F'cast	V Williamson	N Stokes	327	327	327	6	10	-4	1									
	Domeney Reserve Toilet Block	190										-	- JUL	SEP	SEP 、	JAN C	DEC	FEB	FEB N	MAY Marginal delay due to design alterations
	Signage	70										JUL	ост -	-	-	- 1	IOV	DEC	FEB N	ЛАҮ
	Path Construction	30										-		-	-		IAN	JAN	FEB A	APR
	Other Management Plan Actions	22										SEP [	DEC -	-	-	- F	ΈΒ	FEB	APR .	JUN
	Bushland Management	15										-		-	-	-	-		AUG .	JUN Marginal delay
																				Given the current the funding shortfall and ongoing delays in reaching
																				agreement with the club on the build option for the Colman Park pavi upgrade, the project will not be sufficiently advanced to enable the cu
48	375 Colman Park Pavilion Extension		J Young	Z Anver	425	80	80	25	27	-2	2	-	- JUL	DEC			DEC	JAN	JAN N	allocation of funds to be spent this financial year. \$345K is to be tran MAY to Mullum Mullum Highball (Line 56) and the transfered amount resto 2007 (27) A provide the provided for the provided for the com-
																				2016/17. A project shortfall of \$540K has been identified for the Cou option and a further \$311K for the club option and the funding shortf need to be considered as a part of the 2016/17 budget, in order for 1
																				works to be completed.
49	429 Donvale Reserve Management Plan		J Young	Z Anver	284	187	187	20	5	15	5									
	Pavillion Refurbishment											JUL	SEP SEP	JAN	JAN .	JUN	-	-	-	- Planning and design only. \$50K carry forward
50	407 Implementation of Finns Reserve Management Plan	F'cast	V Williamson		319	319	319	20	5	15	5									
	Footbridge	200		P Goodison								-								MAY Marginal delay
	River Access & Paths	100		J Boothby								SEP 0		/ MAR	-	- F	ΈВ	MAR	APR N	ЛАҮ
	Other Management Plan Actions	14		J Boothby								SEP [	DEC -	-	-	-	-	-	FEB N	MAR
	Bushland Management	5		P Goodison								-		-	-	-	-	-	JUL	JUN
51	248 Green Gully Linear Park	1	V Williamson		100	100	100	0	0	C	0									
	Path Construction	1		A Bunbury								-			AUG	SEP S	SEP	ост	ост 4	APR Consulatation delays with owners (removal of private structures from reserve)
_												-		-					FEB N	
50	Signage			A Bunbury								-		-	-	- (		DEC		
52	198 Implementation of Horse Riding Strategy	-	V Williamson	P Goodison	48	92	92	0	0	0										
	Gold Memorial Road Retaining Walls											-		-	NOV F	FEB 、	IAN	MAR	MAR	JUN
53	341 Koonung Creek Linear Park Management Plan		V Williamson	S Langdon	300	300	300	4	10	-6	5									

Line No.	Bus Case No.	DESCRIPTION OF WORKS	PROJECT ADV.	PROJECT MANAGER	ADOPTED BUDGET 2015/16 \$'000	PROPOSED MY REVIEW BUDGET \$'000	CURRENT EOY FORECAST \$'000	YTD BUDGET inc variat's \$'000	YTD ACTUAL Inc cash payments plus accruals \$'000	YTD VARIATION Budget Vs Forecast \$'000	YTD INCOME \$'000	Conc	-	Planning / Approvals Start End	Spe	sign / ecify End	Pro		Impl	truct / ement End	Comments
		Koonung Creek Trail - Church Road South to Koonung Linear Trail																			Delays due to CHMP
		Path & Drainage works										SEP	ост	NOV MAR		MAR	APR	APR	MAY	JUN	Marginal delay. VicRoads approval required
		Other Management Plan Actions										SEP	DEC			-	-	-	FEB	MAY	
		Bushland Management										-				_	-	-	JUL	JUN	
54	410	Koonung Park Upgrade of Floodlights	J Young	C Brown	180	180	180	0	20	-20	68		SEP	SEP NOV		FEB			APR	JUN	
55		Miscellaneous General Leisure	J Young	B Gaiotto	118		118	50	15	35		-					100	IVI/ II V	JUL	JUN	
_			-	B Galotto								-	-			-		-	JUL	3011	\$38K of additional income received in advance in 2014/15. Additional \$53K
56	3//	Mullum Mullum Highball Facility F'cas			890	2,081	2,081	248	230	18	91				-						of Melbourne Water income received in 2015/16.
		Car park and early works 73		J Jenvey								-	-		-	-	JUL				Delays due to complexities with authority approvals
		Infrastructure Plan - Stage 1 15	0	J Jenvey								-	-	JUL JUN	JUL	JAN	JAN	MAY	MAY	JUN	
57	426	Park Avenue Reserve Synthetic Soccer Pitch	J Young	Z Anver	954	90	90	10	10	0	90	JUL	JUL	JUL JUL	JUL	SEP	SEP	NOV	NOV	JUN	Project planning and consultation delays have been encountered with the dub in finalising the scope of works. The works will need to undertaken during the non sporting season (late autumn and winter) when disruption to the club and sporting ground users will be minimised. As a result, the project will not be sufficiently advanced to enable the majority of funds to be spent this financial year. S244C carry forward to 2016/17. A truther S500K is to be transferred to Multurn Multurn Highball (Line 56) and the transferred amount restored in 2016/17. A project shortfall of \$359K has also been considered as a part of the 2016/17 budget.
58	36	Playspaces Development Program F'cas	V Williamson		497	497	497	288	275	13	54										
		Maintenance Works from Audit 6	5	S Peters								-	-		-	-	-	-	AUG	JUN	
		Fitness Equipment 13	8	S Langdon								-	-		-	-	-	-	AUG	ОСТ	Marginal delay. Awaiting Dec updates
		Park / Playspace Upgrades 25	4	S Peters								JUL	ОСТ	JUL OCT	JUL	DEC	ОСТ	FEB	JUL	JUN	
59	430	Sheahans Road Highball Facility	J Young	C Brown	1,400	100	100	25	28	-3	0	JUL	SEP	AUG SEP	SEP	DEC	NOV	JAN	JAN	JUN	The successful delivery of the project is dependent on a contribution of S600K from the Bulleen Templestowe Baskethal club, which is required prior to the signing of the contract to commence works. The clubs contribution is currently under review and, as a result, the project will not be sufficiently advanced to enable the majority of funds to be spent this financial year. \$200K carry forward to 2016/17. SRV income and club contribution to be received in 2016/17.
60	NEW	Sheahans Road Reserve Upgrade	V Williamson		100	0	0	0	0	0											Project deferred. Transfer of \$100K to Aquarena (Line 40).
61	54	Sportsground Refurbishment/Drainage Program F'cas	J Young		383	438	438	333	340	-7	61										Additional \$55K of SRV income to be claimed in 2015/16
		Stintons Rd Oval Refurbishment 22	7	G Coster								-	-		-	-	-	-	JUL	DEC	
		Wong Park Reserve Floodlighting 10	5	M Ferris								-	-		-	-	JUL	AUG	AUG	NOV	SP Ausnet delays
		Various Reserves 10	6	G Coster								-	-		-	-	-	-	SEP	JUN	
62	224	Tennis Club Strategy	J Young	M Ferris	113	113	113	0	0	0	0	-	-	JUL SEP		ОСТ	NOV	DEC	FEB	JUN	Marginal delay
63	271	Tikalara Park Development	V Williamson	N Stokes	50		50	0	0	0		-	-	JUL JUN	-	-	-	-	-	-	
64	166	Zerbes Reserve Management Plan Ficas	V Williamson		293	293	293	0	0	0											
		Toilet Block 20		S Langdon								JUL		SEP JAN	NOV						Marginal delay with surveyor.
		Signage	-	S Langdon								SEP			-	-		DEC		MAY	
		Other Management Plan Actions 5	3	S Langdon								SEP	OCT		-	-		DEC	FEB	MAY	
		Bushland Management	5	A Graydon								-	-		-	-	-	-	JUL	JUN	
		Municipal Offices																			Overspend due to urgent works being undertaken in response to a
65	183	Civic Office / Depot Minor Upgrades	L Harrison	D Bolzonello	59	153	153	153	151	2		-	-		-	-	-	-	JUL	JUN	Overspend due to urgent works being undertaken in response to a WorkSafe audit at the Depot and Electromagnetic Radiation (EMR) issues identified at the Civic Centre.
66	170	Furniture & Equipment Fcas			43	43	43	18	10	8											
		Function Centre 2		P Thompson								-	-		-	-	-	-	JUL	JUN	
		General Items 2	3	P Thompson								-	-		-	-	-	-	JUL	JUN	
		I T Strategy Initiatives																			
67		IT Strategy Initiatives - Other	J Papazoglou	J Papazoglou	188	188	188	66	33	33		JUL	SEP	ост ост	NOV	DEC	JAN	JAN	FEB	JUN	
		ESD Initiatives																	_		
		Computer Infrastructure Replacement - (Servers)	J Papazoglou		53			20	29	-9					_						
		Other Computer Infrastructure	J Papazoglou		53			30	28	2											Project ahead of schedule.
70	412	City Intelligence Pilot	J Papazoglou	J Papazoglou	50	50	50	0	0	0		JAN	JAN	FEB FEB	MAR	APR	MAY	MAY	JUN	JUN	

CAPITAL WORKS PROGRAM 2015/2016

ATTACHMENT C
--------------

							PROPOSE		YTD	YTD ACTUAL	YTD											
Line No.	Bus Case No.	DESCRIPTION OF WORKS		PROJECT ADV.	PROJECT MANAGER	BUDGET 2015/16 \$'000	MY REVIE BUDGE \$'000	T FORECAS	BUDGET inc variat's \$'000	Inc cash payments plus accruals \$'000	VARIATION Budget Vs Forecast \$'000	YTD INCOME \$'000	Conc	ent	anning / oprovals t End	Sp	sign / ecify End	Pr	nder / ocure End	Imp	nstruct / plement t End	Comments
71		eLearning Software		J Colson	J Heard	(			0 20	3	17		-		-	-	-	-	-	JUL		\$20K carry forward adjustment from 2014/15. Vendor delays
72	273	GIS/ GPS Initiatives		J Papazoglou	N Christie	24	4	24	4 0	0	0		JUL	SEP OC	т ост	NOV	DEC	JAN	JAN	FEE	3 JUN	
73	392 I	ntranet Redevelopment		J Haisman	D Russ	15	5	15	5 15	24	-9		-		-	-	-	-	-	JUL	SEP	Practical Completion
74	417 I	T Helpdesk Upgrade		J Papazoglou	B Marks	60	D	60	0 0	63	-63		JUL	SEP OC	т ост	NOV	DEC	JAN	JAN	FEE	APR	Project ahead of schedule. Implementation commenced in November
75	420 I	nvoice Scanning Solutions		J Papazoglou	J Kantaros	100	0 1	152 15	2 0	0	0		SEP	SEP OC	т ост	NOV	DEC	JAN	JAN	FEE	B APR	Marginal delay
76	413 M	Mobile Computing Initiatives		J Papazoglou	C Clark	40	D	40 4	0 0	0	0		JAN	JAN FE	B FEB	MAR	APR	MAY	MAY	JUN	JUN	
77	384 F	Purchase & Implement Project & Contract Management Solution		J Papazoglou	TBA	200	0	0	0 0	0	0		JUL	SEP OC	т ост	. Nov	DEC	JAN	JAN	FEE	3 JUN	The project is presently focussed on improving and maturing project management disciplines and processes that will ultimately translate into a corporate wide technology solution. The project will not be sufficiently advanced due to project planning and internal resourcing issues to enable the entire allocation of funds to be spent this financial year. \$200K carry loward to 2016/17.
78	385 F	Purchase of Risk Management, Audit & PDR Solution		J Colson	B Marks	120	0 1	120 12	0 40	38	2		JUL	SEP OC	т ост	NOV	DEC	JAN	JAN	FEE	3 JUN	
79	346 F	Replacement of Asset Management System		R Bramham	TBA	180	0 1	180 18	0 0	0	0		JUL	OCT OC	T NOV	DEC	JAN	FEB	MAR	MAF	R JUN	Tender advertised in December
80	347 F	Replacement of SKK (Aged Care System) / ADS Equipment		K Kennealy	J Papazoglou	40	D	40 4	0 40	39	1		-		-	-	-	-	-	JUL	DEC	Practical Completion
81	415	Fea Replacement		J Papazoglou	ТВА	60	D	60	0 0	0	0		JAN	JAN FE	B FEB	MAR	APR	MAY	MAY	JUN	I JUN	
	1	ASSET MANAGEMENT STRATEGY (AMS)																				
82	1	AMS Buildings	F'cast	L Harrison																		
		Aquarena Centre	810		B Gaiotto	810	D 8	<b>310</b> 8 <sup>.</sup>	0 330	300	30		-		-	-	-	-	-	JUL	JUN	
		Bulleen Maternal & Child Health Centre	100		J Smith	100	0 1	100 10	0 20	15	5		JUL	SEP SE	P OCT	ост	APR	NOV	DEC	DEC	JAN	
		Doncaster Senior Citizens	0			100	D	0	0 0	0	0											Project deferred
		Warrandyte Senior Citizens	50		D Bolzonello	(	D	50	0 50	53	-3		-		-	-	-	-	-	OCT		Practical Completion
		Donvale Preschool	133		J Smith	133	3 1	133 13	3 0	15	-15		JUL	SEP OC	T NOV	NOV	DEC	DEC	JAN	JAN	MAR	Marginal delay with buidling investigation issues
		Highball Facilities	67		B Gaiotto	155	5	67 (	7 33	50	-17	663	-		-	-	-	-	-	JUL	JUN	
		Miscellaneous Building Refurbishment Works	260		D Bolzonello	250	0 2	260 20	0 108	140	-32		-		-	-	-	-	-	JUL	JUN	
		Mullum Mullum Bowls Hockey	70		M Ferris	70	D	70	0 0	0	0		-	- AU	G SEP	SEP	ост	NOV	JAN	FEE	B MAR	Project planning delays
		Neighbourhood Safer Places (NSP's) / Emergency Man't Initiatives	50		H Napier	50	D	50	0 20	5	15		-		-	-	-	-	-	JUL	JUN	
		Safety Improvements	20		D Bolzonello	20	o	20 2	0 10	18	-8		-		-	-	-	-	-	JUL	JUN	
		Scouts & Girl Guide Halls (Templestowe)	50		Stephanie	50	0	50 8	0 0	49	-49		-		-			-	-	NO		Practical Completion
		Swanston Street Gym	30		B Gaiotto	200			0 0	3	-3			FEB FEE					-	-		Project will not be completed this financial year as a result of a funding shortfall being identified that will also include opportunities for a mixed use facility. A review of scoping requirements is to be undertaken and SRV funding to be sought. \$170K carry forward to 2016/17
		Templestowe Memorial Community Hall	20		D Bolzonello	20	D	20	0 20	0	20		JUL	SEP SE	P NOV	-	-	-	-	-	-	
-		Twin Hills Preschool	133		J Smith	133	3 1	133 10	3 20	15	5		JUL	SEP OC	T NOV	NOV	JAN	JAN	FEB	FEE	B APR	
-		Warrandyte Community Child Care	100		J Smith	100	0 1	100 10	0 35	0	35			AUG AUG								Marginal delay with buidling investigation issues
		Warrandyte Preschool	40		J Smith	(	0	40	0 40	48	-8		-		-	-	-	-	-			Practical Completion
		Wonga Park Tennis Club Refurbishmenrt	303		M Ferris	75	5 3	3 <b>03</b> 30	3 275	285	-10	95	-		-		-	JUL	AUG	AUC	FEB	\$133K carry forward adjustment from 2014/15. \$95K club contribution to be received in 2015/16.
-		Doncaster Tennis Club Refurbishment	140		M Ferris	140		140 14		10	-10		JUI	SEP SER			JAN					Marginal delay
83	1 4	AMS Road, Reserve & Drains	F'cast	N Castauro		140	+ '		- 0	10	-10						5/114	- OF UN				
03		Arterial Road Pavements	632	in Casiaulo	R Troiano	632	2 4	<b>532</b> 63	2 0	0	0		-	- AU(	G SEP			-		007		Marginal delay
		Bridges/Culverts - Parks	25		R Troiano	25			5 0	0	0		-	- AU		-	-		-			Marginal delay
		Bridges/Culverts - Paiks Bridges/Culverts - Roads	25 450		R Troiano	450		<b>150</b> 4		110	-110		-		G AUG		-	-				That you will y
	$\vdash$		450 28		R Troiano	28			8 0	.10	-110		-		G AUG		-	-	-		MAY	
	$\vdash$	Carparks - Community Carparks - Commercial	28		R Troiano	28			8 0	0	0		-		G AUG		-	-			MAY	
		Concrete ROW's	30		J Davis	30			o 0	0	0		-	- AU			-	-				
		Pavement Design	25		R Troiano	25			5 25	0	25		-		-	-	-	-			B APR	
-		Footpaths - Parks	150		R Troiano	150		25 1 150 1		60	25		-		G AUG		-	-	-			Marginal delay
		Footpaths - Roads	295		J Davis	295		295 29		205	-65		-	- AU			-		-	JUL	JUN	
<u> </u>	$\vdash$	Kerb & Channel	100		J Davis	100		100 10		35	45		-				-			JAN		
			100		J D'dVIS	100	1	10 10	0 80	35	45									JAN	301	

						PROPOSED	CURRENT	YTD	YTD ACTUAL	YTD												
Line Bus No. Case	DESCRIPTION OF WORKS		PROJECT ADV.	PROJECT MANAGER	2015/16	MY REVIEW BUDGET	EOY FORECAST	BUDGET inc variat's	Inc cash payments plus accruals	VARIATION Budget Vs Forecast	YTD INCOME	Conc		Plannir	vals	Desig Spec	ify	Pro	der / cure	Impl	struct / ement	Comments
No.	Open Space Road Pavements	50		R Troiano	\$'000 50	\$'000 50	\$'000 50	\$.000 0	<b>\$'000</b> 0	\$'000 0	\$'000	Start		Start	SEP	Start	- End	- Start	End	OCT	End FEB	Manning I delay Association Dept of Education & Dept of heuring as appreciate
	Pram Crossings	50		J Davis	50	50	50	24	42	-18		-	-		-	-	-	-	-	JUL	JUN	in order for works to proceed.
	Road Furniture/Sgns/Bins/Seats	75		N Castauro	75	75	75	36	30	6		-	-	-	-	-		-	-	AUG	JUN	
	Road Restoration	564		R Troiano	564	564	564	0	25	-25		-	-	-	-	-	-		-	NOV		Marginal delay. Works commenced in December
	Road Retaining Wall/Structures	10		R Troiano	10	10	10	0	0	0		-	-	-	-	-	-	-		ОСТ	MAY	
	Road Surfacing (Reseals)	1918		R Troiano	1,918	1,918	1,918	500	525	-25		-	- /	UG	SEP	-	-	-		SEP	APR	
	Road Renewal - Kerb & Channel	100		R Troiano	100	100	100	0	135	-135		-	-		-	-	-	-	-	AUG	JAN	
	Underground/Open Drainage	233		N Castauro	233	233	233	90	80	10		-	-	-	-	-	-	-	-	JUL	JUN	
	Carparks - Aquarena	50	J Young	B Gaiotto	50	50	50	0	10	-10		-	-	-	-	-	-	-	-	JUL	JUN	
	Shopping Centre Enhancements	150	-	A Graydon	150	150	150	60	88	-28		-	-	-	-	-	-	-	-	JUL	JUN	
84 1	AMS Passive & Open Space	F'cast	J Young	,																		
	Cricket Nets / Coaches Boxes	20	, i i i i i i i i i i i i i i i i i i i	J Young	20	20	20	20	36	-16		-	-	-	-	-	-			JUL	JUN	
	Fencing	145		J Young	145	145	145	52	37	15		-	-	-	-	-	-		-	AUG	JUN	
	Floodlighting	50		Z Anver	50	50	50	20	0	20		-	-	-	-	-	-	-	-	JUL	JUN	
	Landscape Areas	30		J Young	30	30	30	0	6	-6		-	-	-	-	-	-	-	-	APR		
	Outdoor Basketball / Netball / Hockey Facilities	30		M Ferris	30	30	30	10	10	0		-	-	-	-	-	-	-	-	AUG	JUN	
	Sporting Reserves	118		J Young	100	118	118	60	85	-25	18	-	-	-	-	-	-	-	-	SEP	JUN	
	Water Services	80		J Young	80	80	80	36	40	-4		-	-	-	-	-	-	-	-	JUL	JUN	
	Sporting Infrastructure Audit	90		J Young	90	90	90	45	0	45		-	-	SEP	JUN	-	-	-	-	-	-	
85 1	AMS Leisure & Community	F'cast	M Foard																			
	Play Spaces Children Facilities	41		J Smith	41	41	41	16	0	16		-	-	-	-	-	-	-	-	SEP	JUN	
86 1	AMS Art Collection Conservation	32	G Cleave	G Cleave	10	32	32	0	0	0		-	-	-	-	-	-	-	-	JUL	JUN	\$22K carry forward adjustment from 2014/15
87 1	AMS Project Man't/Admin	127	L Harrison	R Bramham	110	127	127	87	94	-7		-	-	-	-	-	-	-	-	JUL	JUN	
	Doncaster Hill Strategy																					
88 74	Doncaster Hill Streetscape Infrastructure	F'cast	V Williamson	M Banks	59	15	15	15	25	-10												
	Underpass Stair (Part)											-	-	-	-	-	-	-	-	JUL	SEP	Practical Completion
89 74	Doncaster Hill Transport Infrastructure		V Williamson	M Banks	59	59	59	39	0	39												
	Footpath at rear of old temporary Library											-	-	-	-	-	-	AUG	SEP	ОСТ	NOV	Marginal delay
	Underpass stair (Part)											-	-	-	-	-	-	-	-	JUL	SEP	Practical Completion
	Bus stop extra panels											-	-	-	-	-	-	-	-	JUL	SEP	Practical Completion
90 74	Doncaster Hill Open Space Development		V Williamson	M Banks	59	99	99	0	5	-5												
	Footpath at rear of old temporary Library											-	-	-	- 1	AUG	SEP	SEP	NOV	NOV	FEB	Marginal delay
	Plant Replacement																					
91 S	Plant Replacement Program		N Castauro	D Todeschini	1,970	1,970	1,970	676	649	27	361	-	•	-	-	-	-		-	JUL	JUN	Ongoing program for replacement of vehicles & mobile plant items.
	TOTAL CAPITAL WORKS				37,492	37,392	37,392	13,227	13,217	10												
Ongoing Pro	pjects																					
92 NBC	Thompsons Road Retaining Wall Refurbishment		R Woodlock	C Sfetkidis	29	50	50	o	0	0		-		SEP	FEB	-	-	-	-			Marginal delay
93 431	Zerbes Reserve Floodlighting		J Young	B Gaiotto	80	323	323	18	30	-12	0	-	-	-	-	-	-	NOV	JAN	JAN	MAR	\$27K carry forward adjustment from 2014/15. \$40K club contribution to be received in 2015/16. Marginal delay
94 PB	Templestowe Reserve Shade Sail / Seating		J Young	B Gaiotto	15	15	15	15	18	-3		-	-	-	-	-	-	-	-			Practical Completion
New Project			Ŭ							-												
	ADS Equipment		K Kennealy	K Kennealy	0	87	87	48	25	23	52	-	-	-	-	-	-	-	-	JUL	JUN	\$35K carry forward adjustment from 2014/15. \$52K additional income received in advance in 2014/15
96 401	Tom Kelly Athletics Track - Replacement of Hammer Throw and Discuss		J Young	C Brown	0	43	43	43	40	3		-	-	-	-	-	-	-	-	JUL		Practical Completion. \$43K carry forward adjustment from 2014/15
	Throwing Cage Ted Ajani Reserve Protective Netting		J Young	Z Anver	0	15	15	15	17	-2		-	-	-	-	-	-	-	-	JUL		Practical Completion. \$15K carry forward adjustment from 2014/15
	Doncaster Quarry Rehabilitation		D Bolzonello	D Bolzonello	0	20	20	11	31	-20		-	-	-	-	-	-	-	-	JUL		2yr project. To be completed June 2017
	Melbourne Water Corridors of Green		J Young	ТВА	0	28	28	28	11	17	28	-	-	-	-	-	-	-	-	JUL		\$28K additional income received in 2014/15
	Doncaster Baseball Club Upgrade of Floodlights		J Young	C Brown	0	33	33	22	5	17	22	JUI	AUG	UG	SEP	SEP	ост	SEP	ост	ост		Delays in finalising BC and funding. \$22K of SRV income received in
					5	55			5		~~~~~~~~~~~~~~~~~~~~~~~~~~~~~~~~~~~~~~~	0.01					551	521	201	201	520	advance in 2014/15. A further \$11K of club income received in 2015/16

#### CAPITAL WORKS PROGRAM 2015/2016

#### TRAFFIC LIGHT PROGRAM VTD ACTUAL

		ATTACHMENT C
ler /	Construct /	Comments

					ADOPTED	PROPOSED	CURRENT	YTD	YTD ACTUAL	YTD												
Line		DESCRIPTION OF WORKS	PROJI			MY REVIEW	EOY	BUDGET	Inc cash payments	VARIATION	YTD	Cor	ncept		ning /		sign /		nder /		struct /	Comments
No.	Case		AD	MANAG	ER 2015/16 \$'000	BUDGET \$'000	FORECAST \$'000	inc variat's	plus accruals \$'000	Budget Vs Forecast \$'000	INCOME \$'000	0.000	L Fact		rovals		ecify		ocure		lement	_
101	<b>No.</b>	Highball Facilities - Leeds Street Stadium	J You	ng J Wils		0 147		47	50	-3	\$ 000		End JUL								JAN	A construction of the second
102	1	Highball Facilities - Doncaster Badminton	J You	ng J Wils	n	0 175	5 175	50	95	-45	i	JUL	JUL	AUG	ост	ост	NOV	SEP	NOV		FEB	Accumulated funding set aside for the refurbishment of indoor stadiums previously managed by the MRA.
103	1	Highball Facilities - DISC	J You	ng J Wils	n	0 275	275	20	22	-2		JUL	JUL	AUG	ОСТ	ост	ОСТ	ОСТ	NOV		JAN	Accumulated funding set aside for the refurbishment of indoor stadiums previously managed by the MRA. Marginal delay.
104	1	Highball Facilities - Parks Orchards Community Centre	J You	ng J Wils	n	0 119	9 119	33	40	-7	r	JUL	JUL	AUG	ост	ост	ост	ост	NOV		JAN	Accumulated funding set aside for the refurbishment of indoor stadiums previously managed by the MRA. Marginal delay.
105	1	Highball Facilities - Templestowe Heights Stadium	J You	ng J Wils	n	0 222	2 222	18	20	-2												Accumulated funding set aside for the refurbishment of indoor stadiums previously managed by the MRA. Timelines TBC
106	1	Highball Facilities - Domeney Centre	J You	ng J Wils	n	0 37	37	6	6	0	)											Accumulated funding set aside for the refurbishment of indoor stadiums previously managed by the MRA. Timelines TBC
107	299	Wonga Park Reserve (sewer backlog works)	J You	ng D Bolzor	ello	0 36	<b>5</b> 36	36	37	-1		-	-	-	-	-	-	-	-	JUL	DEC	Completed
108	PB	Bulleen Park Canteen / Store	J You	ng B Gaio	to	0 37	37	37	38	-1										JUL	JUL	. Completed
108	New	Montessori Pre School Upgrade	M Fo	rd J Smi	h	0 88	8 88	0	0	0	88	в										Funded by Pre School. Timelines TBC
109	New	Manningham Community Health - Stride	M Fo	rd J Smi	h	0 83	8 83	0	0	0	83	3										Funded by Stride. Timelines TBC
								Unbudgeted	18													
		REVISED TOTAL CAPITAL WORKS			37,61	6 39,225	39,225	13,674	13,720	-46	2,759	9										

NBC No Business Case - New Project (BC to be provided)

PB Project Brief provided